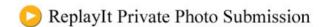
How to upload Senior Portrait

- 1. Select your photo based on the requirements
 - Must be submitted as a digital file (JPEG/jpg format only).
 - Must be a minimum of 640 x 800 px
 - Vertical, portrait style alignment only
 - Traditional portrait image no zooming full head and shoulders
 - Neutral background (can be nature, but nothing distracting)
 - Color photos only, no black or white.
 - No hats, props or hands
 - A simple conservative top or shirt
 - No logos, pictures or sayings
- 2. Name your file Lastname Firstname
 - a. Should be a JPEG file so will have .jpg at the end after saving
- 3. Go to this website:

https://images.jostens.com/0irWvl IATWp30Ww5otjHUw

4. Click choose files button
Brockport High School



Welcome to the yearbook photo submission page for Brockport High School.



To select multiple images, press your CTRL (or CMD key) while making your image selections.

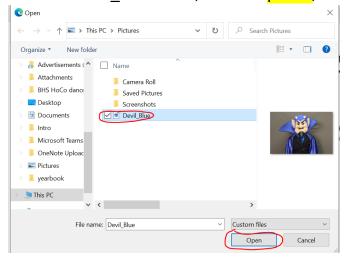
To ensure high quality printing in the yearbook, please provide only high resolution images. Images can be uploaded in JPEG, TIFF, or PNG file format.

If uploading a senior portrait or any other type of portrait, please use JPEG file format. Do NOT use a TIFF or PNG file for a portrait upload.

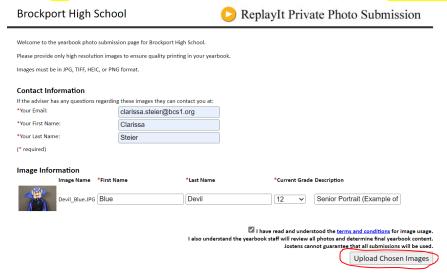
Files are limited to 50 MB maximum

(Continued on next page)

5. A file explorer window will pop up. Find the photo file that you saved using the Lastname Firstname, Click on photo, then click open



6. Fill in all the fields on the next page and then click Upload Chosen Images



- 7. You will then see a confirmation page and you are all set!
- 8. Yearbook staff will review your photos and will make sure that it meets the requirements. If a change needs to be made you will be notified by Clarissa.steier@bcs1.org

Please contact Clarissa Steier (yearbook advisor) with any questions or concerns

At Clarissa.steier@bcs1.org